

Monday, September 04, 2017

FX Themes/Strategy/Trading Ideas – The week ahead

- Positivity from the August ISM overshadowed the negativity from the disappointing August NFP and Michigan sentiment readings on Friday to leave the USD mixed to stronger(note firmer UST curve led by the back-end) while encouraging positive sentiment (AUD-USD firmer on the day while the USD-CAD was further weighed by firmer crude).
- The US Labor day long weekend may thin out overall liquidity at the onset of the week, with the weekend reported hydrogen bomb test by North Korea likely to keep investors on their toes in the short term. Note that the reaction from the White House remains relatively subdued, keeping outright market turmoil at bay at this juncture. On this front, look to potential reactions out of Beijing and Moscow for further cues.
- Meanwhile, central bank related headlines are expected to take center stage this week with a whole string of Fed appearances from mid-week and with investors also focused on the ECB Council Meeting on Thursday. On this front, watch for any downward revisions to ECB inflation forecasts while investors remain wary of any jawboning against EUR over valuation. Note that Draghi is also not expected to detail balance sheet tapering plans this week, likely leaving the EUR relatively fragile in the run up to Thursday.
- On other fronts, the RBA meets on Tuesday, while the RBA's Lowe is also scheduled for an appearance on Tuesday. Watch for further RBA rhetoric on Wednesday (Heath) and Friday (Debelle, Lowe). To this end, watch for any discomfort towards undue AUD strength. Elsewhere, the Bank of Canada convenes on Wednesday with markets still looking for another rate hike in October.
- On the data front, look to the China Caixin August composite/services PMIs on Tuesday (manufacturing PMI at a better than expected 51.6), while August trade, foreign reserve numbers are due on Friday. Elsewhere, look to the stream of global composite/services PMIs on Tuesday-Wednesday, Australian 2Q GDP on Wednesday and in Asia, BNM to remain static on Thursday.
- Ahead of the flurry of headline risks this week, we remain tactically uncommitted for now with the weak USD premise in the short term looking stretched. On the CFTC front, large non-commercial and leveraged accounts increased slightly their net short dollar bias in aggregate in the latest week but asset managers pared their short dollar bias, with only the latter group managing to call it right.

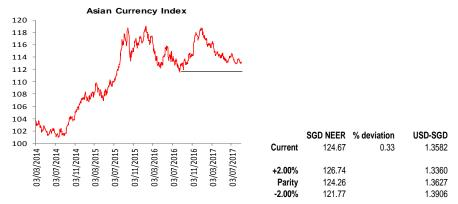
Treasury Research & Strategy

Emmanuel Ng +65 6530 4073 ngcyemmanuel@ocbc.com



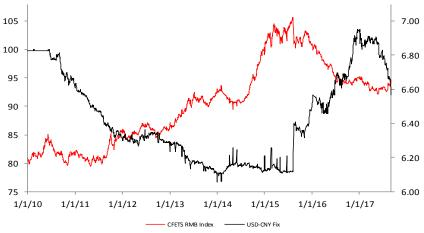
Asian FX

- Global EM equities continued to rise on Friday while the FXSI (FX Sentiment Index) fell within Risk-Neutral territory but positive investor sentiment may stall following the news flow out of Pyongyang over the weekend. On the EPFR front, implied net portfolio inflows into Asian (excl Japan, China) equities picked up slightly in the latest week while implied bond inflows deteriorated. Note however that actual reported net inflows in recent sessions have continued to demonstrate a lack of strong support for the regional currencies. In the near term, the ACI (Asian Currency Index) may continue to bottom out on dips.
- **SGD NEER:** This morning, the SGD NEER is softer from late last week at +0.36% above its perceived parity (1.3627) with +0.50% estimated at 1.3560. Expect the NEER to remain bounded by these two thresholds in the interim with a preference to collect into dips in the current environment.



Source: OCBC Bank

 CFETS RMB Index: This morning, the USD-CNY mid-point fell (slightly more than expected) to 6.5668 from 6.5909 last Friday. This took the CFETS RMB Index higher to 94.72 from 94.42.



CFETS NEER vs. USD-CNY mid-point

Source: OCBC Bank, Bloomberg

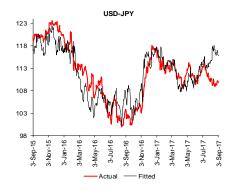






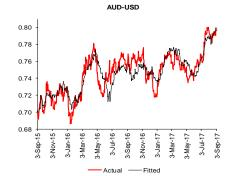
EUR-USD Ahead of ECB-related risks this week, the EUR-USD may continue to fade upside probes towards 1.2000 multi-session and steer towards 1.1800 instead. Notably, short term implied valuations also remain subdued. Key support at the 200-week MA at 1.1746 resides further south in the interim.

Source: OCBC Bank



USD-JPY Geopolitical concerns may be expected to cap the USD-JPY at the onset of the week with short term implied valuations also searching lower in tandem. Barring acute risk aversions however, 109.00 may yield support as investors pare US-centric bearish USD bets in the coming sessions.

Source: OCBC Bank



• AUD-USD Outside of the USD narrative, the AUD-USD may remain in partial stasis as in the current environment but may find underlying support on dips if the global macro canvas remains supportive. Preference to accumulate on dips within 0.7850-0.8000 pending the RBA meeting.

Source: OCBC Bank

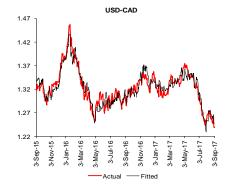


• **GBP-USD** With its own skeletons in the closet, the GBP-USD may continue to run out of puff on the upside. Short term implied valuations remain on a slippery slope and a sustained breach above the 55-day MA (1.2947) towards 1.3000 we think would have to be externally-driven. Expect a support base on dips towards 1.2850/60 in the interim.

Source: OCBC Bank

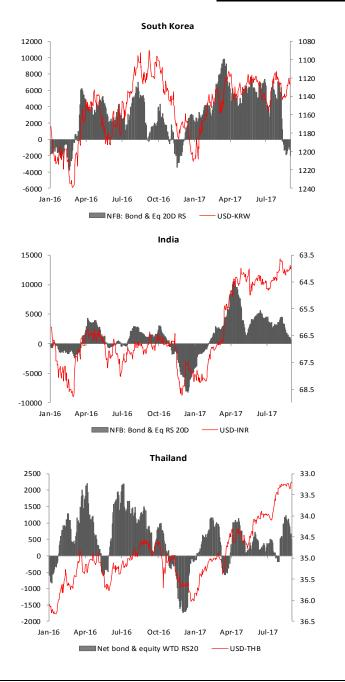
•



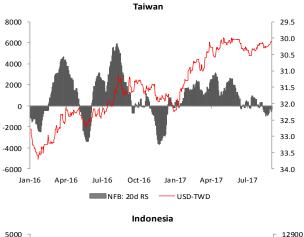


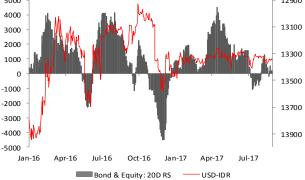
USD-CAD The USD-CAD may keep to a range ahead of the BOC meeting this week. However, with hawkish expectations still being attached to the central bank in the interim, risk – reward for the USD-CAD may remain slanted south in tandem with the short term implied valuations for the pair. Overall, expect a heavy posture within 1.2340-1.2440 intra-day.

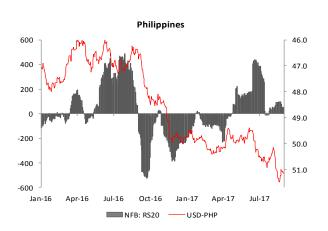
Source: OCBC Bank



USD-Asia VS. Net Capital Flows







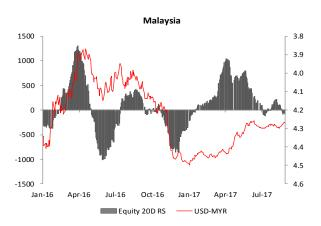
1.5

1.0

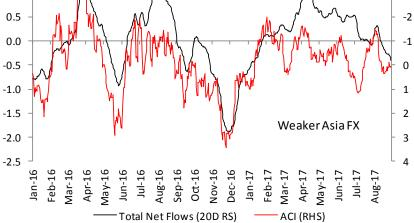


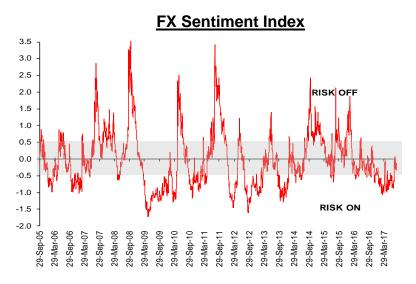
-4

-3



ACI VS. Net Capital Flows z-score 1m% 4wk MA Stronger Asia FX





Source: OCBC Bank



				1		<u>prreia</u>	<u>ation</u>	Matr	<u>IX</u>			
Security	DXY	USGG10	CNY	SPX	MSELCA	CRY	JPY	CL1	VIX	ITRXEX	CNH	EUR
DXY	1	0.826	0.771	0.147	-0.285	-0.107	0.277	0.499	0.249	-0.055	0.791	-0.977
SGD	0.959	0.773	0.756	0	-0.405	-0.18	0.191	0.459	0.417	0.067	0.763	-0.969
USGG10	0.826	1	0.825	0.36	-0.226	0.113	0.424	0.619	-0.017	-0.27	0.797	-0.768
MYR	0.812	0.65	0.702	0.116	-0.629	-0.054	0.139	0.379	0.492	0.012	0.753	-0.847
CHF	0.8	0.802	0.635	0.48	-0.09	0.091	0.533	0.435	-0.155	-0.327	0.629	-0.752
CNH	0.791	0.797	0.988	0.023	-0.387	-0.065	0.091	0.597	0.258	0.012	1	-0.739
CNY	0.771	0.825	1	0.021	-0.324	-0.109	0.115	0.598	0.201	-0.007	0.988	-0.728
CAD	0.727	0.661	0.671	0.094	-0.53	-0.07	0.191	0.409	0.43	0.057	0.8	-0.677
TWD	0.598	0.386	0.621	-0.446	-0.786	-0.518	-0.373	0.228	0.676	0.602	0.656	-0.632
CCN12M	0.56	0.386	0.526	-0.172	-0.482	-0.568	0.025	-0.063	0.361	0.15	0.565	-0.553
KRW	0.548	0.324	0.48	-0.375	-0.836	-0.326	-0.422	0.298	0.734	0.542	0.465	-0.612
NZD	0.515	0.624	0.794	-0.032	-0.369	0.046	-0.021	0.552	0.239	0.012	0.851	-0.495
THB	0.469	0.414	0.624	-0.109	-0.01	-0.209	-0.104	0.344	0.031	0.144	0.608	-0.422
JPY	0.277	0.424	0.115	0.842	0.369	0.298	1	0.032	-0.606	-0.769	0.091	-0.161
IDR	0.054	-0.168	-0.063	-0.381	-0.554	-0.73	-0.289	-0.39	0.349	0.629	-0.075	-0.094
INR	-0.023	-0.316	-0.141	-0.611	-0.657	-0.709	-0.627	-0.338	0.566	0.781	-0.139	-0.075
GBP	-0.082	0.204	0.059	0.491	-0.051	0.683	0.338	0.405	-0.072	-0.504	0.05	0.091
PHP	-0.148	-0.428	-0.354	-0.54	-0.351	-0.817	-0.367	-0.666	0.296	0.664	-0.386	0.092
AUD	-0.731	-0.601	-0.546	-0.038	0.513	0.222	-0.161	-0.291	-0.373	-0.208	-0.652	0.675
EUR	-0.977	-0.768	-0.728	-0.046	0.343	0.109	-0.161	-0.504	-0.361	-0.021	-0.739	1

4 K.A. /

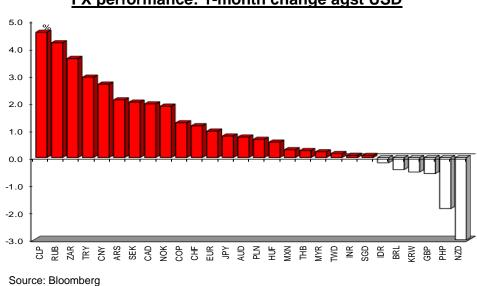
alatian Matrix

Source: Bloomberg

Immediate technical support and resistance levels

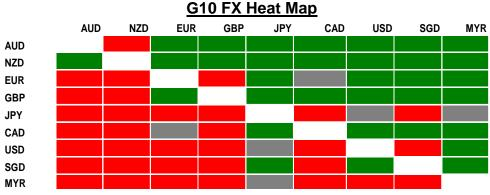
	S2	S1	Current	R1	R2
EUR-USD	1.1669	1.1800	1.1883	1.1900	1.1973
GBP-USD	1.2785	1.2900	1.2956	1.2969	1.3000
AUD-USD	0.7846	0.7900	0.7965	0.7985	0.8000
NZD-USD	0.7132	0.7147	0.7169	0.7200	0.7317
USD-CAD	1.2341	1.2369	1.2384	1.2400	1.2669
USD-JPY	108.70	109.00	109.78	110.00	110.62
USD-SGD	1.3506	1.3517	1.3577	1.3600	1.3656
EUR-SGD	1.5949	1.6100	1.6133	1.6200	1.6201
JPY-SGD	1.2295	1.2300	1.2368	1.2400	1.2432
GBP-SGD	1.7387	1.7500	1.7590	1.7600	1.7701
AUD-SGD	1.0711	1.0800	1.0814	1.0822	1.0900
Gold	1330.80	1331.67	1334.10	1400.00	1430.00
Silver	17.78	17.80	17.83	17.90	18.00
Crude	47.34	47.40	47.41	47.50	49.69

Source: OCBC Bank

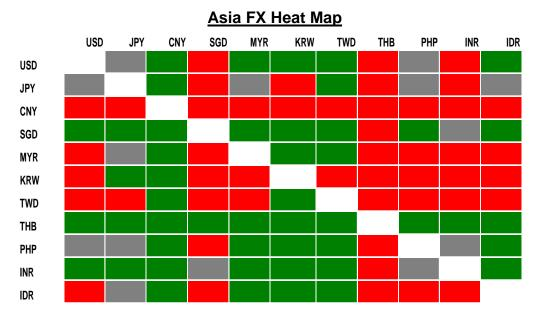


FX performance: 1-month change agst USD





Source: OCBC Bank



Source: OCBC Bank



	Inception		B/S	Currency	FX Tr Spot		top/Trailing Stop	Rationale			
	TACTICAL		Bio	Guirenby	opor	Turger o	iop/ Hunning Otop	haionaic			
	TACTICAL										
1	01-Aug-17		S	USD-JPY	110.18	107.75	111.45	No surprises expected from Fed- speak after the last FOMC			
2	16-Aug-17		s	GBP-USD	1.2888	1.2605	Doused hawkish BOE expectations, space for a USD capitulation				
	STRUCTURA	L									
3	09-May-17		в	GBP-USD	1.2927	1.3500	1.2535	USD skepticism, UK snap elections, positioning overhang, hawkish			
4	12-Jul-17			Bullish 2M 1) Spot ref: 1.14 Exp: 12/09/17	155; Strikes: 1	.1492, 1.17	ECB transitioning to neutral, Fed wavering				
5	5 12-Jul-17 Bearish 2M 1X1.5 USD-CAD Put Spread Spot ref: 1.2664; Strikes: 1.2653, 1.2415; Exp: 15/09/17; Cost: 0.50%							Hawkish BOC being increasingly priced in			
6	20-Jul-17			Bullish 2M 1) Spot ref: 0.79 Exp: 21/09/17	915; Strikes: 0	0.7909, 0.81	More positive than expected RBA minutes, supportive data, weak USD				
7	22-Aug-17			Bearish 2M 1 Spot ref: 109 Exp: 20/10/17	.31; Strikes: 1	09.00, 106.	Underwhelming data feed, gradualist Fed, potential negative US political baggage				
8	29-Aug-17			Bearish 2M 1 Spot ref: 1.35 Exp: 27/10/17	519; Strikes: 1	.3511, 1.33	Vunerable USD, prevailing positivity towards carry, EM/Asia				
	RECENTLY	CLOSED TRAD	E IDEA	S							
	Inception	Close	B/S	Currency	Spot		Close	Rationale	P/L (
1	13-Jul-17	03-Aug-17	В	AUD-USD	0.7708		0.7935	Vulnerable USD, improving risk appetite, supportive China data	+2.8		
2	05-Jun-17	03-Aug-17		2M USD-SGD Spot ref: 1.37 Exp: 03/08/17	96; Strikes 1		Increasingly endemic USD weakness, +ve risk appetite	+0.0			
3	01-Aug-17	04-Aug-17	в	GBP-USD	1.3207		1.3060	Expected trace of hawkishness at BOE MPC	-1.1		
4	23-May-17	08-Aug-17	S			USD skepticism, sanguine risk appetite, supported crude	+6.4				
5	18-Jul-17	14-Aug-17	s	USD-SGD	1.3671		1.3611	Vulnerable USD, implicit inflow for SGD	+0.4		
6	04-Jul-17	16-Aug-17	в	EUR-USD	1.1346		1.1741	Draghi's change of stance in late June may further fuel the EUR	+3.1		
T								Jan-Aug*** 2017 Return	+7.		
								2016 Return	+6.		

FX Trade Ideas

Source: OCBC Bank



This publication is solely for information purposes only and may not be published, circulated, reproduced or distributed in whole or in part to any other person without our prior written consent. This publication should not be construed as an offer or solicitation for the subscription, purchase or sale of the securities/instruments mentioned herein. Any forecast on the economy, stock market, bond market and economic trends of the markets provided is not necessarily indicative of the future or likely performance of the securities/instruments. Whilst the information contained herein has been compiled from sources believed to be reliable and we have taken all reasonable care to ensure that the information contained in this publication is not untrue or misleading at the time of publication, we cannot guarantee and we make no representation as to its accuracy or completeness, and you should not act on it without first independently verifying its contents. The securities/instruments mentioned in this publication may not be suitable for investment by all investors. Any opinion or estimate contained in this report is subject to change without notice. We have not given any consideration to and we have not made any investigation of the investment objectives, financial situation or particular needs of the recipient or any class of persons, and accordingly, no warranty whatsoever is given and no liability whatsoever is accepted for any loss arising whether directly or indirectly as a result of the recipient or any class of persons acting on such information or opinion or estimate. This publication may cover a wide range of topics and is not intended to be a comprehensive study or to provide any recommendation or advice on personal investing or financial planning. Accordingly, they should not be relied on or treated as a substitute for specific advice concerning individual situations. Please seek advice from a financial adviser regarding the suitability of any investment product taking into account your specific investment objectives, financial situation or particular needs before you make a commitment to purchase the investment product. OCBC and/or its related and affiliated corporations may at any time make markets in the securities/instruments mentioned in this publication and together with their respective directors and officers, may have or take positions in the securities/instruments mentioned in this publication and may be engaged in purchasing or selling the same for themselves or their clients, and may also perform or seek to perform broking and other investment or securities-related services for the corporations whose securities are mentioned in this publication as well as other parties generally.

Co.Reg.no.:193200032W